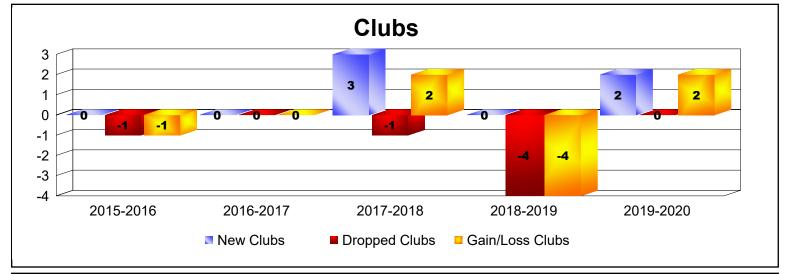
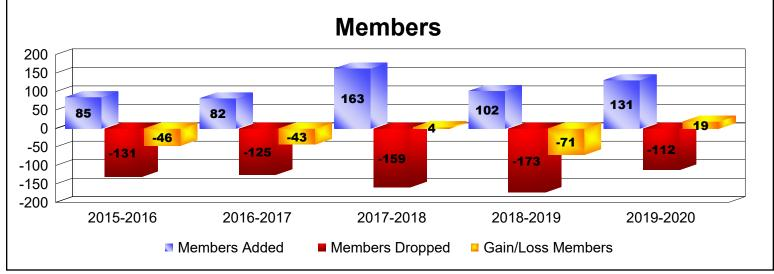
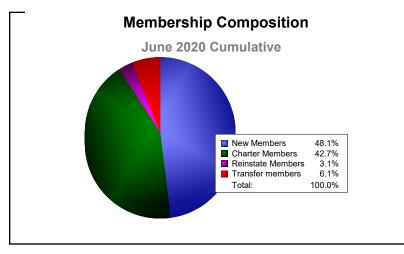
District 14 D

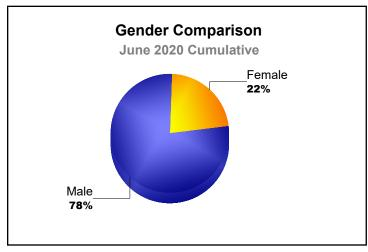
As of June 2020 Cumulative

Year	New Clubs	Dropped Clubs	Gain/ Loss Clubs	New Members	Charter Members	Reinstate Members	Transfer Members	Total Member Added	Total Members Dropped	Gain/ Loss Members
2015-2016	0	-1	-1	75	0	1	9	85	-131	-46
2016-2017	0	0	0	69	0	6	7	82	-125	-43
2017-2018	3	-1	2	82	68	4	9	163	-159	4
2018-2019	0	-4	-4	80	11	4	7	102	-173	-71
2019-2020	2	0	2	63	56	4	8	131	-112	19
Average	1	-1	0	74	27	4	8	113	-140	-27









MBR0065 Page 1 of 1 7/7/2020 3:39:11AM